

В

Redefine the user experience

Materials, accessories and user interface devices for KONE MonoSpace® DX Performance

Dedicated to People Flow™

www.kone.ae

Contents

Introduction
Essential range
Refined range
Elegant range
Mix and match
KONE Digital Experience Cars
Solutions for scenic elevators
Solutions for durability
Solutions for accessibility

Redefine the user experience

The interior of an elevator significantly contributes to the overall architectural ambiance of a building. Similar to any other enclosed space, an elevator that is user-friendly, adorned with appealing finishes, adaptable color schemes, intelligent lighting, a harmonious soundscape, and digital media content has the potential to elevate the stature of your building.

We have created predefined elevator interior ranges for you to choose from or you can always mix and match between ranges to find the optimal solution.

Build greener

Materials are compliant with LEED low-emitting materials, BREEAM indoor air quality and Nordic Swan material precondition requirements.



Making everyday smoother



Pleasant continuity through spaces



Authentic and true interiors



Elevator ride more than the destination

Reference car interior Wall: Wool Gray (PP20FT) Ceiling: CL80, Silver Brushed (ST43) Floor: Laurent Black (D34) Mirror: Partial Width, Partial Height (MR1) COP: KSC 186, Asturias Satin (F) Handrail: HR31, LBE (Black) Skirting: None Landing: KSL186 & KSH280

Essential

Making everyday smoother

Curated selection incorporating practical materials and accessories enhances everyday functionality, delivering excellent value for both residential and public buildings.



Walls

Painted steel

PP10FT PP18FT Pure White, Linen Brown, fine textured fine textured (RAL9010) (RAL1015)

PP20FT Wool Gray, fine textured (RAL0808005)

Wooden printed steel





WS1 Light wooden

WS2 Warm wooden



Local wall



0 Raw surface for local finishing

UPGRADE OPTION Brushed stainless steel ST43 ST43LH Silver Silver long hairline

O

O

Metallic painted steel



Metallic Champagne Metallic Black (RAL1035) (RAL9004)

Metallic printed steel



MS1 Metallic Champagne



MS2 Metallic Coffee






Sustainability as our core value

We choose sustainability every day. Our objective is to be a leader in sustainability - not only in our own industry, but also beyond. We want to help our customers make cities better places to live and be their most trusted partner for them throughout their building life cycle.

Note: Upgrade option

Floors





Local door



Upgrade option LEED/BREEAM

** Not available on KES 800

* Not available on base / mid / high duty doors

UPGRADE OPTION Painted steel

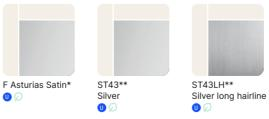
Custom RAL color* 00

Metallic painted steel




UPGRADE OPTION

Brushed stainless steel



Painted steel



Note:

6

Ceilings

Suspended with direct lighting

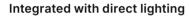




Lighting: LED tubes

Finish: ST4 / ST43, PP10FT

CL80 / CL80FF* / CL80FFL* Lighting: LED spot Finish: ST4 / ST43, PP10FT





LF18 Lighting: LED strip Finish: ST4 / ST43, PP10FT, MP1



Mirrors

Standard mirror



MR1 Partial width Partial height



LF80S Lighting: LED spot Finish: ST4 / ST43, PP10FT, MP1



LF91S Lighting: LED tubes Finish: ST4 / ST43, PP10FT





CL96V / CL96FF* / CL96FFL* Lighting: LED PCB Finish: ST4, PP10FT $\bigcirc \bigcirc$



COP

Car operating panel (COP)

Faceplate finishes



Mounting type COP: surface Button: surface



Landing user interface (surface mounted)

Hall displays

Landing call stations







39个

KSL280

KSI286

Handrails



Round aluminum with black plastic end



CL82

00

Lighting: LED spot

Finish: ST4 / ST43, PP10FT

LEED/BREEAM Available for firefighter elevator complying with EN81-72 Reference car interior Wall: Flemish Linen (TS2) Ceiling: CL109, silver brushed (ST4) Floor: Volakas White (M12R) Mirror: Full Width, Partial Height (MR1) COP: KONE Interact 10, F Asturias Satin (square) Handrail: HR64, Silver Brushed (ST4) Skirting: Silver Brushed (ST43) Landing: KSL180 & KSI280

Refined

Pleasant continuity through spaces

Durable surfaces with enhanced versatility-provide significant value across various building types, spanning from residential homes to retail, offices, and high-rise structures. With a diverse range of elements that can be easily interchanged, there's ample opportunity for mix-and-match customization to discover the optimal solution for each space.

Walls

Painted steel




stainless steel

Mirror-polished



MP1 Silver Mirror

UPGRADE OPTION **Resistant stainless steel**



Floors

Composite stone



M12R Volakas white



EØ

Doors

E 💋

Brushed stainless steel



ST4AFP** F2* Silver stainless steel Asturias Satin (Anti-fingerprint) (Anti-fingerprint)

Marble tile



MT1 Elegant Black ŪØ



MT2 Frosty Gray OØ



OØ





H / MP1 Silver Mirror

UPGRADE OPTION **Resistant stainless steel**





Ceilings

Lighting: LED spot Finish: MP1

Suspended with direct lighting



CL82 Lighting: LED spot Finish: MP1

Suspended with luminous lighting



CL71 Lighting: LED stripes Finish: ST4 / ST43



Suspended with indirect lighting



CL72 Lighting: LED tubes Finish: ST4, PP10FT U
Ceiling finishes





r ope	erating panel (COP)	
Р	Faceplate finishes	
	Asturias Satin (F) 🖉	
	Mounting type COP: surface Button: surface	
71 24 2000 25 25 25 2000 2000 2000 2000 20	COP Display	
	5,7" LCD	
7 6 9 9 1 9		
•		
1		
276		

Landing user interface (surface mounted)

Hall displays



KSI286

Landing call stations





Standard mirror





MR1 Full width Partial height MR1 Partial width Mid height

Reference car interior Wall: Bronze Brushed (ST6AFP) Ceiling: CL151, Silver Brushed (ST4) Floor: Black Golden Sand (M3R) Mirror: Full Width, Full Height (MR1) COP: KONE Interact 20 Handrail: HR64, Carbon Black (CB) Skirting: Bronze Brushed (ST6 AFP) Landing: KSL750 and KSI756 17

Elegant Authentic and true interiors

The finest materials and highly versatile accessories cater to the needs of sophisticated, intelligent, and environmentally conscious spaces, including high-rise structures, corporate offices, and premium residential developments. These solutions inspire architects, designers, investors, and developers striving to meet lofty standards in their projects, even if full customization isn't required.

Walls




Floors


Real granite



M3R / M3H Black Golden Sand stone OØ








N2R Dark Emperador stone

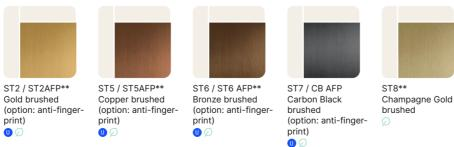
Doors

Mirror-polished stainless steel



Copper mirror Carbon Black mirror

Brushed stainless steel



Champagne Gold

Easy way to keep surfaces clean

Our specialized anti-fingerprint coating helps keep color stainless steel elevator materials looking as good as new by preventing staining and making fingerprints less visible and easy-to-clean.

Note:

- U Upgrade option
- Ø LEED/BREEAM
- Not available on base / mid / high duty doors
- ** Not available on KES 800

Ceilings



CL151 Lighting: LED panel Finish: ST4, MP2 0





Colored stainless steel

ST5




CL181

Finish: MP1, MP2



Direct & indirect lighting

Lighting: LED stripe, wall washer lighting





Ceiling finishes

Silver (ST4) 🖉

Silver (ST43) 🕗

Silver (MP1) 🔎

Golden (MP2) 🕗



MR1 Full width Full height

///

Skirtings






Bronze

ST7

Carbon Black

ST8

Champagne Gold




Note: Upgrade option
✓ LEED/BREEAM

KDS 330 - Built for today, ready for tomorrow

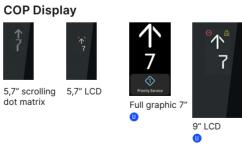
Car operating panel (COP)





Mounting type COP: flush Button: flush or surface

Other options Button shape: square or round Button material: tempered glass or stainless steel



Landing user interface (surface or flush mounted)

Landing call stations



Hall displays





Note:

Landing user interface for KSS 700 not available with surface mounting

- Upgrade option
- LEED/BREEAM

Mix & match

Customized to your needs

Couldn't find what you're looking for in one range? Don't worry, you're still free to mix & match materials and accessories freely.

Build smarter

Take advantage of our new planning tools to help you save time, make the right decisions, and plan your elevator car interior down to the very last detail.

Scan the QR code to try the KONE Studio





KONE Digital Experience Cars

Sometimes the elevator ride is more than the destination

Enter a whole new world of multi-sensory experiences. With dynamic sound, vivid colors, and immersive themes, the KONE Digital Experience Car can be tailored to capture your attention or sooth your senses – create a unique journey for people in your building.

Hybrid experience that is equally digital and physical, created through technology, driven by human needs.

when needed, 100% adaptable and future proof beyond ordinary way of communication.

experience that offers guests a memorable and unique immersive and multi-sensory experience.





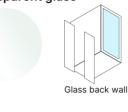
A window of opportunity

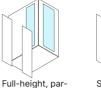
KONE Scenic elevator solutions combine proven technology and inspiring car designs to create elevators that are attractive and spacious, and which give you the opportunity to showcase your building.

Scenic elevators include glass car walls and glass hoistway, and are used in a wide variety of environments, from office buildings, hotels, and retail centers to transportation hubs and cruise ships.

Walls

Transparent glass





tial-width glass

windows

Seamless full height glass car

Doors

TW1

Glass

TW1

Glass



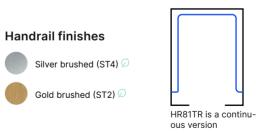
Glass door with a frame



HR81 – HR81TR (EN81-70)

Silver ST4

Gold ST2



Note:



When nothing but highest durability matters

durability is paramount and usage is intense, the necessity for the most hard-wearing materials and accessories becomes indisputable

Walls

Corrosion resistant steel



Doors

Corrosion resistant steel



Tear plate



Aluminium





FF

Zinc coated steel

Ceilings

Vandal resistant (EN81-71 compliant)



CL80V Silver brushed stainless steel (ST4)



CL96V Silver brushed stainless steel (ST4)

Ceiling finishes



Note:

- LEED/BREEAM
- * Not available on base / mid / high duty doors
- ** Not available on KES 800

Skirtings

Corrosion resistant



ST4 Silver stainless steel (AISI304)

Buffer rails



BR1 ST4 Silver brushed stainless steel



Light wood

KSS 140 – Vandal resistant

COP

₩8 0 1800

II... Q15 段

10

60

50

Ч 💽

30

2 () 1 ()

KSC 143PH

(Partial height) KSC 143FH (Full height) Faceplate finishes

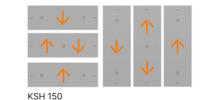


Scottish Quad (K) 🖉

Mounting type COP: flush Button: surface

Landing devices





Note:

A stylish, vandal resistant elevator signalization

VKONE KSS 140

A durable, impact-resistant, scratch-resistant, and burn-resistant signal system, with devices that are splash-resistant and easy to clean (IPX3). The robust yet attractive design makes it ideal for use in public transport, airports, public buildings, residential areas, and office or retail elevators

00

00

Accessibility for everyone

Our solutions are designed to improve accessibility within buildings for all users. When moving in and between buildings, even the smallest changes can greatly improve convenience.

KSS H – Accessible excellence



KSC H40, up to 6 buttons

Seats

L234 Granite Gray Mirrors



Wide Angle Mirror

Tenant directory

Media screen



Installation: Horizontal or vertical Sizes: A3 or A4



15" LCD display Surface mounted

Note: Nordic Swan Ecolabel LEED/BREEAM

R. S.

Dedicated to People Flow

KONE provides innovative and eco-efficient solutions for elevators, escalators, automatic building doors and the systems that integrate them with today's intelligent buildings. We support our customers every step of the way: from design, manufacturing and installation to maintenance and modernization. KONE is a global leader in managing the smooth flow of people and goods throughout buildings. This makes us a reliable partner throughout the building life cycle. We are fast, flexible, and we have a well-deserved reputation as a technology leader, with such innovations as KONE 24/7 Connected Services and KONE UltraRope®. KONE employs over 60,000 dedicated experts to serve you globally and locally.

Contact your KONE representative today to hear how we can help you reach your sustainability goals.

IJΔF

Dubai (regional Office)

KONE Middle East LLC U-Bora Tower. C/O Al Abrai Str & Al Khaleei Str. Business Bay. P.O. Box 21474 Tel: +971 4 279 4500

www.kone.ae

Oman

KONF Assarain LLC Hatat House B, Office 103, 1st Floor, Wadi Adai, Ruwi 112, Muscat, PO Box 1475 Tel: +968 246 570 00

www.kone.om

South Africa

KONE Elevators South Africa (Ptv) Ltd. Unit 11, 11B Rilev Road, Eastwood Office Park. Bedfordview Ext 328 2007 Tel: +27 11 035 1800

www.kone.co.za

Kingdom of Saudi Arabia

Rivadh (Head Office)

KONF Areeco I td King Fahad Road. Olava District. Al Hamad Tower, Floor 8. Tel: +966 9200 17055

www.kone.sa

Bahrain

KONF Bahrain SPC Building 767, Office number 61, Road number: 3629. Block number: 336. Adliva, Kingdom of Bahrain. PO Box 21303 Tel: +973 1774 9271 www.kone.bh

Türkive

İcerenköv Mah. Değirmenvolu Cad. No:28 Asiaofispark B Blok D:3 Kat:2 34752 Atasehir/İstanbul. Tel: 444 56 63

www.kone.com.tr

Egypt KONFLLC Plot no.10 B. Mohamed Naguib Axis. Fifth Settlement. O1 Mall, KONE 2nd Floor, New Cairo, Tel: +20 232 44 300 www.kone.eg

Kuwait

Laila Tower 14th floor office 3 Salmiya, Kuwait. P.O. Box 21119 - Safat 13072 www.kone.com.kw

Morocco

KONE Elevators and Escalators SARLAU Lot Marjana N6, Sidi Maarouf, Casablanca, P.O Box 20280 Tel: 0522 58 02 11 www.kone.ma

Tunisia

Ensemble Mobilier Miniar Rue du Lac d'Ourmia. 1053 Les Berges du Lac. Tunis. Tunisie. www.kone.tn

Qatar

KONE Elevators LLC Ghanem Office Tower. Building No. 54, Street No. 640. Zone 23. Salwa Road. Bin Mahmoud Area, Doha, PO Box 37143 Tel: +974 4488 8835 www.kone.ga

East Africa (Kenva and Uganda)

KONE NAIROBI (Head Office) Crowne Plaza Annexe, 13th Floor, Along Kenva Road, Nairobi, Kenva, PO Box 35174-00100

www.kone.co.ke www.kone.ug

This publication is for general informational purposes only and we reserve the right at any time to alter the product design and specifications. No statement this publication contains shall be construed as a warranty or condition, express or implied, as to any product, its fitness for any particular purpose, merchantability, guality or representation of the terms of any purchase agreement. Minor differences between printed and actual colors may exist. KONE MonoSpace® DX, KONE EcoDisc®, KONE Care® and People Flow® are registered trademarks of KONE Corporation. Copyright © 2022 KONE Corporation.

www.kone.ae

Kazakhstan

KONF Kazakhstan I I P D.Konavev Street 12/1. floor 9, 010017. Astana, Kazakhstan, www.kone.kz